


DIY Projects Tweens Will Love: Unleash Your Child's Creativity



Super Easy Crochet for Beginners: DIY Project Tweens Would Love: Basic Tutorial For Crochet by Joshua St Luce

★★★★★ 5 out of 5

Language : English
File size : 22617 KB
Text-to-Speech : Enabled
Screen Reader : Supported
Enhanced typesetting : Enabled
Print length : 54 pages
Lending : Enabled



Are you looking for fun and engaging DIY projects that your tween will love? Look no further! This article is packed with creative and accessible ideas that will spark their imagination and develop their skills. From slime-making to painting, there's something for every budding artist or maker. So, get ready to get crafty and create lasting memories together!

Slime-Making



Slime is a classic DIY project that's always a hit with kids. It's easy to make, affordable, and provides hours of entertainment. Plus, there are endless ways to customize your slime, so your tween can let their creativity shine.


To make basic slime, you'll need:

- 1 cup of clear glue
- 1/2 cup of water
- 1 teaspoon of borax powder
- Food coloring (optional)

Simply combine the glue, water, and borax powder in a bowl and stir until the slime forms. Add food coloring, if desired, and knead the slime until it's smooth and elastic.

Once your slime is made, there are endless ways to play with it. Your tween can stretch it, bounce it, squeeze it, and mold it into different shapes. They can also add glitter, beads, or other embellishments to make their slime unique.

Painting



Painting is a great way for tweens to express their creativity and develop their fine motor skills. There are many different ways to paint, so your

tween can find a style that they enjoy.


To get started with painting, you'll need:

- Paint brushes
- Acrylic paint
- A canvas or other surface to paint on
- Water

Your tween can start by painting simple shapes and designs. As they gain more confidence, they can try painting more complex scenes or subjects. They can also experiment with different painting techniques, such as using different brushstrokes or creating textures.

Painting is a great way for tweens to relax and de-stress. It's also a wonderful way to encourage their imagination and creativity.

Jewelry Making



Jewelry making is a fun and rewarding way for tweens to express their personal style. There are many different types of jewelry that tweens can make, such as bracelets, necklaces, earrings, and rings.

To get started with jewelry making, you'll need:

- Jewelry beads

- Jewelry wire
- Clasps
- Pliers

Your tween can start by making simple jewelry pieces, such as beaded bracelets or necklaces. As they gain more experience, they can try making more complex pieces, such as earrings or rings. They can also experiment with different materials, such as leather, fabric, or metal.

Jewelry making is a great way for tweens to develop their fine motor skills and creativity. It's also a wonderful way for them to personalize their belongings.

Baking



Baking is a great way for tweens to learn about science and math, while also creating delicious treats. There are many different baking projects that tweens can try, from simple cookies to more complex cakes and pies.

To get started with baking, you'll need:

- Measuring cups and spoons
- Mixing bowls
- Baking ingredients
- An oven

Your tween can start by following simple recipes for cookies, muffins, or cakes. As they gain more confidence, they can try baking more complex recipes, such as pies or breads. They can also experiment with different flavors and ingredients to create their own unique recipes.

Baking is a great way for tweens to learn about science and math. It's also a wonderful way for them to spend time with family and friends, and create delicious memories.


These are just a few of the many DIY projects that tweens will love. With a little creativity and imagination, you can find projects that will spark your child's imagination and help them develop their skills. So, get crafty and create lasting memories together!

Super Easy Crochet for Beginners: DIY Project Tweens


Would Love: Basic Tutorial For Crochet by Joshua St Luce

★★★★★ 5 out of 5

Language : English



File size : 22617 KB
Text-to-Speech : Enabled
Screen Reader : Supported
Enhanced typesetting : Enabled
Print length : 54 pages
Lending : Enabled



Her Dragon to Slay: Embark on an Epic Journey of Adventure and Empowerment

In a realm where shadows dance and legends whisper, a young woman named Anya finds herself at a crossroads destiny. Burdened by a past she can scarcely remember and haunted...



101 Best Marine Invertebrates: The Adventurous Aquarist's Guide

Unveiling the Enchanting Realm of Underwater Life Embark on an awe-inspiring journey into the captivating world of marine invertebrates with our meticulously...